Unleashing the Power of Ontologies in Data Integration The SELEX Case Study

> **Diego Calvanese** Free University of Bozen-Bolzano

Semantic Days Stavanger, Norway – 19 May, 2009

Outline of the Talk

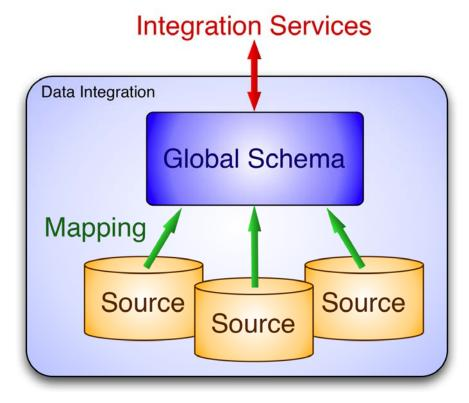
- 1. Ontology-based Data Integration and the QuOnto System
- 2. Configuration and Data Management (C&DM) at SELEX Sistemi Integrati (SELEX-SI)
- 3. Experiencing QuOnto for C&DM at SELEX-SI
- 4. Conclusions

Data Integration

- Data Integration is the problem of providing a unified and transparent access, through a global schema to a collection of data stored in multiple, autonomous, and heterogeneous data sources.
- From [Bernstein & Haas, CACM Sept. 2008]:
 - Large enterprises spend a great deal of time and money on information integration (e.g., 40% of informationtechnology shops' budget).
 - Market for data integration software estimated to grow from \$2.5 billion in 2007 to \$3.8 billion in 2012 (+8.7% per year) [IDC. Worldwide Data Integration and Access Software 2008-2012 Forecast. Doc No. 211636 (Apr. 2008)].

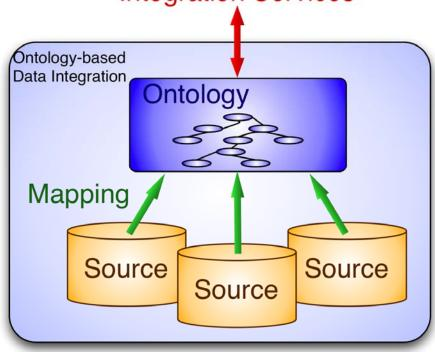
Conceptual Architecture for Data Integration

- A global schema and various data sources.
- Mappings relate data sources to global schema.
- Integration Services (e.g., query answering) are expressed over the global schema.



Ontology-based Data Integration

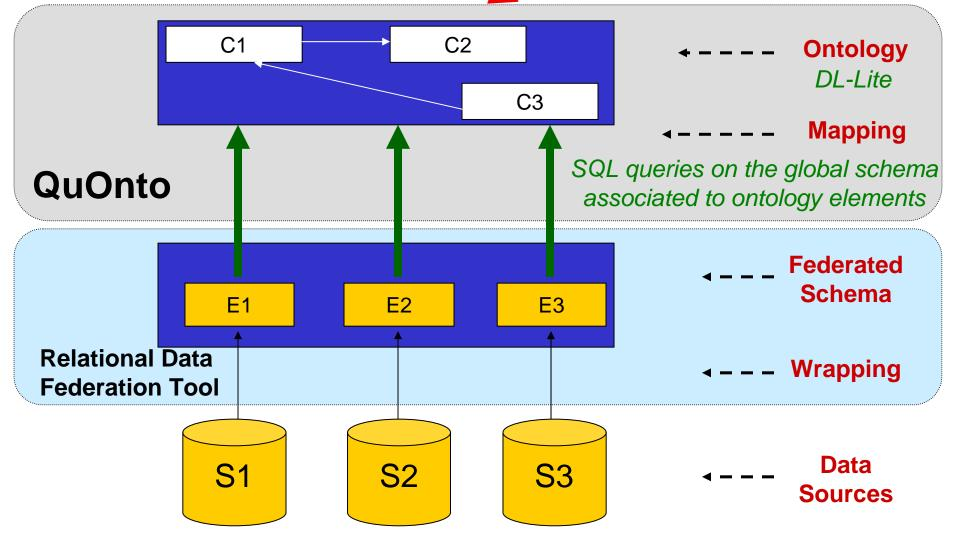
- The global schema is represented through an ontology.
- We assume the data sources to be relational.
- The mappings specify how to construct objects in the ontology from the data items in the sources.



Integration Services

QuOnto Integration Architecture





Unleashing the power of ontologies in information integration

Data Integration through QuOnto

• Global schema - DL-Lite Ontology

DL-Lite [*C. et al. JAR-07, JODS-08*] *is a tractable Description Logic* (*DL*) *that captures basic ontology languages and allows for query answering through relational database technology*.

The global schema is a set of assertions over concepts and roles, *i.e.*, *binary relations between concepts* (essentially an UML class diagram).

Data Sources - represented by a relational schema

This schema can be obtained by means of a data federation tool which manages source wrapping (we call it federated schema).

• Mappings - Global-As-View (GAV)

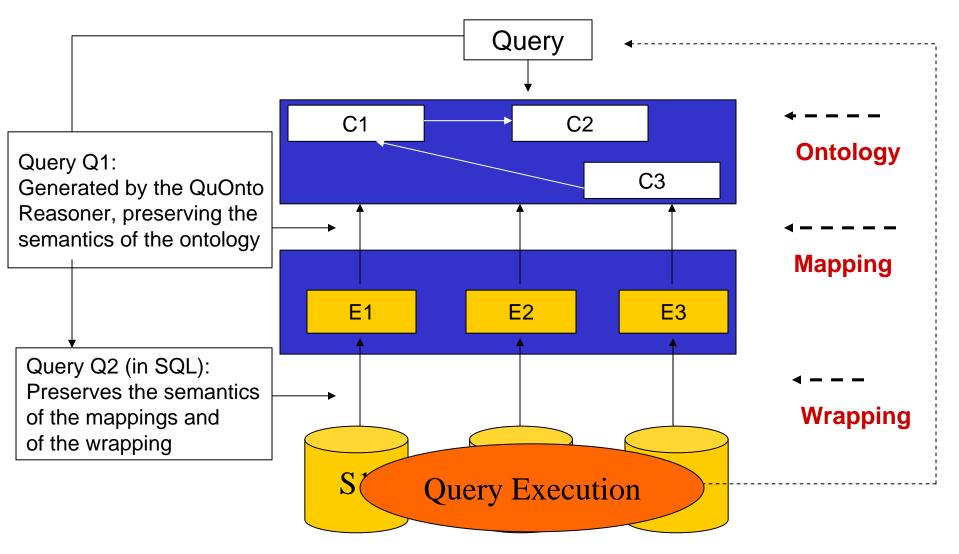
I.e., a set of assertions of the form

$C \leftarrow Q$

where **C** is an element of the global schema and **Q** is an SQL query over the federated schema.

If we go beyond the above expressiveness the system loses its nice computational properties [C. et al. SKDB-08, KR-06].

Query answering in QuOnto



Unleashing the power of ontologies in information integration

8

Outline of the Talk

- 1. Ontology-based Data Integration and the QuOnto System
- 2. Configuration and Data Management (C&DM) at SELEX Sistemi Integrati (SELEX-SI)
- 3. Experiencing QuOnto for C&DM at SELEX-SI
- 4. Conclusions

C&DM at SELEX-SI

- SELEX-SI is a Finmeccanica company that is world leader in the provision of integrated defence, air traffic, and mission critical systems, with customer base in over 150 countries.
- C&DM is a technical management model that governs the entire products' life cycle, enforcing product consistency with respect to requirements, design, and operational data.
- SELEX-SI produces and maintains systems with very long life cycle, which require a correct configuration management after delivery → C&DM is "The hub of the wheel" in SELEX-SI.
- C&DM in SELEX-SI involves three main processes: Project & Product, Manufacturing, and In-Service Config. Management.
- In this case study, we mainly focused on Manufacturing and In-Service CM, and in particular on:
 - component design and production
 - component deployment
 - analysis of component's obsolescence

Data Integration for C&DM

- Currently, several different tools are used for the various C&DM processes (e.g., RDBMS-based tools like SAP R3, SAP Customer Support, Odb, or XML-based tools like eDEA).
- This results in a set of heterogeneous data sources, completely autonomous or weakly integrated, managing overlapping data.
- Data integration is *manually* performed by *C&DM experts*, with great efforts in terms of time and resources and no guarantees on reliability and effectiveness of the retrieved information.
- Desiderata: Simplify and automatize the data integration process!
- Our Solution: Integrate C&DM data sources through the *QuOnto* ontology-based data integration management system

Outline of the Talk

- 1. Ontology-based Data Integration and the QuOnto System
- 2. Configuration and Data Management (C&DM) at SELEX Sistemi Integrati (SELEX-SI)
- 3. Experiencing QuOnto for C&DM at SELEX-SI
 - i. Federating C&DM Data Sources
 - ii. Designing the SELEX-SI C&DM Ontology
 - iii. Relating Data Sources to the SELEX-SI C&DM Ontology through QuOnto
 - iV. Querying the System
- 4. Conclusions

Data Exports from C&DM Tools

Project & Product Configuration Management Tools

 UGS TEAMCENTER: data on apparatus components and their configuration states, seen at the design level, exported in HTML format (~2 MB export with ~ 10.000 records)

Manufacturing Configuration Management Tools

 SAP R3: data partially overlapping with USG Teamcenter data, as well as data on components obsolescence, exported in Excel format (~3 MB export with ~30.000 records)

In-Service Configuration Management Tools

- SAP CS: data on physical components realized from design items, exported in Excel format (~1 MB export with ~5.000 records)
- Edea: XML data on the deployment of physical components, partially overlapping with SAP CS data (~5 MB DB dump with ~5.000 nodes)
- Odb: relational data on components obsolescence, possible substitutions, and requests of purchasing or producing new components (~110 MB SQLServer DB Dump with ~50.000 tuples)

Data Export: Example (From SAP R3)

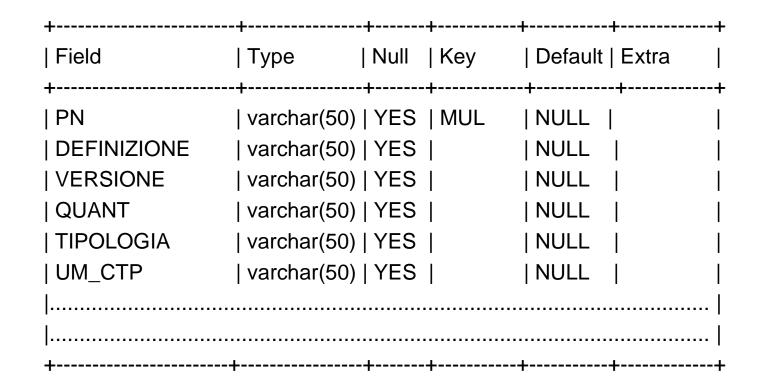
Materiale			R603B				\square	OF		Alt.		Imp.	1	
;				S VERS.BASE			\square	, 				Valid	01/01/1900	,
Qtà imp.		Í	1,000		NR		\square	Qtà base		1,0	1,000		NR	
, 		í						, 					, · · · · · · · · · · · · · · · · · · ·	
Lv	Pos.	PN										Quant	UM CtP	TYPE
		Definizione						ı					'	
								\Box					′	
1		05R107B								2,0	<u> </u>		NR	
, <u> </u>		DIGITAL RECEIVER UNIT						\square					[]	
1	0	05R108B								1,0	<u>.</u> 0		NR	
· <u> </u>		RF/IF						<u> </u>					<u> </u>	
1	0	06R077								1,0	J <u>O</u>		NR	L
<u>، [</u> '		SOLID STATE TX 10S BASE						(\Box)					<u> </u>	
<u> </u>		Y.NT.1074				YNT	0	ال			16,000	ב	PZ	Y
<u>، ['</u>	<u> </u>	PASSIVAZIONE						ا					<u> </u>	
<u>،</u> ['	<u> </u>	YNTGENN000						ل				<u> </u>	′	
2		701370G1		SUPP.CONN.				ال					<u> </u>	
2	0	194692P1						ال		32,0	/00		NR	L
<u>، ['</u>	<u> </u>	PERNO						<u>ا</u>					<u> </u>	
<u>، ['</u>	<u> </u>	DOCENGG100						<u>ا</u>					<u> </u>	
3	-	19E004P112						ل	Ī.	0,1	30	'	KG	0
<u>،</u> []	_	MANCA DESCRIZIONE	1					ا				<u> </u>	<u> </u>	
'	-	OBSGENN000						ل				<u> </u>	′	
2	0	19E004P115						ل		0,1	30	<u> </u>	KG	0
'	Ĺ'	19E004P118						ل	Ī.			'	<u> </u>	
<u>، ['</u>	<u> </u>	OBSGENN000						<u>ا</u>					<u> </u>	
2	0	19E004P118						ل		0,1	<i>3</i> 0		KG	L

Federated Schema

- The data federation tool used in this case study is the IBM WebSphere Federation Server (FS), which provides support to wrap in relational format heterogeneous data, such as Excel, XML, HTML, textual data.
- All data sources to be integrated are represented in WebSphere FS by means of non-materialized relational views called nicknames.
- Each nickname is the output of a semi-automatic process of wrapping. Roughly:
 - A nickname is associated to each Excel sheet and to each HTML file.
 - A nickname is associated to each XML document representing data at its nodes, whereas other nicknames represent the father-child relation between document nodes.
 - A nickname is associated to each SQLServer relational table.
- Resulting federated schema: relational schema with 50 relations, each with around 15 attributes.

Unleashing the power of ontologies in information integration

Federation: Example (TAB_1_SAP_R3 T)



Outline of the Talk

- 1. Ontology-based Data Integration and the QuOnto System
- 2. Configuration and Data Management (C&DM) at SELEX Sistemi Integrati (SELEX-SI)
- 3. Experiencing QuOnto for C&DM at SELEX-SI
 - i. Federating C&DM Data Sources
 - ii. Designing the SELEX-SI C&DM Ontology
 - iii. Relating Data Sources to the SELEX-SI C&DM Ontology through QuOnto
 - IV. Querying the System
- 4. Conclusions

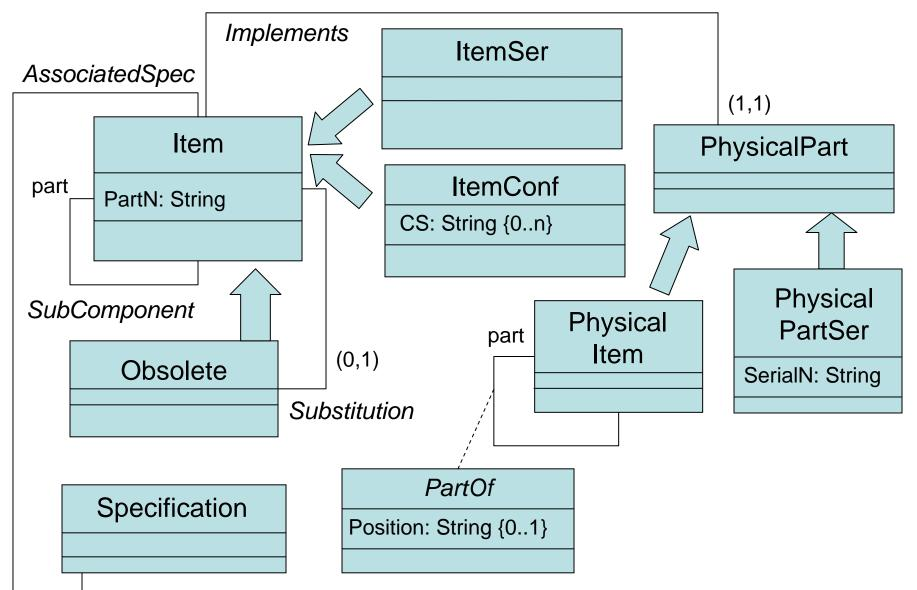
Ontology Design (Some Relevant Elements) Concepts

- (virtual) Item: everything that is used in a project (e.g., a component). It can be configurable (can have several configuration states - CS) and serializable (each corresponding implementation has a serial number)
- Physical Part: implementation of a virtual item, possibly associated to a serial number (if it corresponds to a serializable item)
- Physical Item: physical part deployed in a larger component
- Specification: state of obsolescence of an item
- Obsolete: obsolete item (items that are no longer available). A substitution (role Substitution) for it can be specified

Roles

- SubComponent: relation between an item and the items that are its sub-components
- Implements: relation between an item and the physical parts that implement it
- PartOf: relation between a physical item and its parts (phys. items), possibly associated to the position that the part has in the physical item

Ontology Fragment (UML Approximation)



Unleashing the power of ontologies in information integration

Ontology fragment DL-Lite Specification

ItemSer ⊑ Item ItemConf ⊑ Item Obsolete ⊑ Item Item $\sqsubseteq \delta(PartN)$ func(PartN) $\rho(PartN) \subseteq String$ \exists Implements \sqsubseteq Item ∃ Implements⁻ ⊑ PhysicalPart \exists Substitution \sqsubseteq Item \exists Substitution \Box Obsolete \exists SubComponent \sqsubseteq Item ∃ SubComponent⁻ ⊑ Item *PhysicalPartSer* **⊆** *PhysicalPart PhysicalItem* **⊆** *PhysicalPart*

 $\exists partOf \sqsubseteq PhysicalItem$ $\exists partOf \ \sqsubseteq PhysicalItem$ $\rho(Position) \subseteq String$ func(*Position*) *PhysicalPartSer* $\sqsubseteq \delta(SerialN)$ $\rho(SerialN) \subseteq String$ ∃ AssociatedSpec ⊑ Item ∃ AssociatedSpec⁻ ⊑ Specification func(Implements) *PhysycalPart* ⊑ ∃ *Implements*⁻ *PhysycalPartSer* ⊑ ∃ *Implements1* \exists Implements1 \sqsubseteq ItemSer \exists Implements1 $\sqsubseteq \neg$ ItemConf

Outline of the Talk

- 1. Ontology-based Data Integration and the QuOnto System
- 2. Configuration and Data Management (C&DM) at SELEX Sistemi Integrati (SELEX-SI)
- 3. Experiencing QuOnto for C&DM at SELEX-SI
 - i. Federating C&DM Data Sources
 - ii. Designing the SELEX-SI C&DM Ontology
 - iii. Relating Data Sources to the SELEX-SI C&DM Ontology through QuOnto
 - IV. Querying the System
- 4. Conclusions

Mapping Assertions

• The instances of Item are objects constructed with the part numbers retrieved from TAB_1_SAP_R3 of the SAP_R3 system

```
Item(f(T.pn)) ← SELECT T.pn
FROM TAB_1_SAP_R3 T
```

• The instances of Substitution are defined as follows

```
Substitution(f(T.pn), f(T.def)) ← SELECT T.pn, T.def

FROM TAB_1_SAP_R3 T

WHERE T.tipologia = 'O'

AND T.pn IN (

SELECT T2.pn

FROM TAB_1_SAP_R3 T2)
```

Outline of the Talk

- 1. Ontology-based Data Integration and the QuOnto System
- 2. Configuration and Data Management (C&DM) at SELEX Sistemi Integrati (SELEX-SI)
- 3. Experiencing QuOnto for C&DM at SELEX-SI
 - i. Federating C&DM Data Sources
 - ii. Designing the SELEX-SI C&DM Ontology
 - iii. Relating Data Sources to the SELEX-SI C&DM Ontology through QuOnto
 - iV. Querying the System
- 4. Conclusions

Query 1

Return the pairs of part numbers $\langle p,p' \rangle$ such that p is the part number of an obsolete item for which there exists a deployed implementation, and p' is the part number of a substitution of p

q(it, sub) :- PartN(X, it), Obsolete(X), Substitution(X, Y), PartN(Y, sub), Implements(X,Z), PhysicalItem(Z)

Query 1 specified over the federated schema

```
SELECT T_SPEC.SPEC_ID as part_number, T_SPEC.SPEC_DEF as substitution,
FROM PAOLO."R603B PROD SAP INFO$" AS "R603B PROD SAP INFO$", PAOLO.T SPEC AS
         T SPEC
WHERE "R603B_PROD_SAP_INFO$".N_COMPONENTI = T_SPEC.SPEC_ID AND
         "R603B PROD SAP INFO$".TIPOLOGIA = 'O'
UNION
SELECT T_SPEC.SPEC_ID as part_number, T_SPEC.SPEC_DEF as substitution,
FROM PAOLO.T_SPEC AS T_SPEC, PAOLO."X08R009_PROD_SAP_INFO$" AS
         "X08R009 PROD SAP INFO$"
WHERE T SPEC.SPEC ID = "X08R009 PROD SAP INFO$".N COMPONENTI AND
         "X08R009 PROD SAP INFO$".O = 'O'
UNION
SELECT T_SPEC.SPEC_ID as part_number, T_SPEC.SPEC_DEF as substitution,
FROM PAOLO.T_SPEC AS T_SPEC, PAOLO."U08011971_PROD_SAP_INFO$" AS
         "U08011971 PROD SAP INFO$"
WHERE T SPEC.SPEC ID = "U08011971 PROD SAP INFO$".N COMPONENTI AND
         "U08011971 PROD SAP INFO$".O = 'O'
UNION..... Complete Query
```

Query 2 (importance of reasoning)

Return all items

q(X) : - Item(X)

- If we evaluate the query q without exploiting the reasoning capabilities of QuOnto, we get 577 objects in the answer.
- These are indeed the items directly mapped on the concept Item.
- The ontology specifies also that
 - Obsolete items are items (*Obsolete* ⊑ *Item*)
 - Objects that are used as item substitutions are items
 (∃Substitution ⊑ Item)
 - •
- Exploiting this knowledge (and the mappings specified on Obsolete, Substitution, etc.) through a sound and complete query answering algorithm, we get 1562 objects in the answer.

Conclusions

Our experience can be considered successful from different point of views, in particular:

- Access (i.e., query answering) to distributed and heterogeneous data has been centralized and automatized.
- Exploiting the conceptual representation of the domain of interest (i.e., the *DL-Lite* global schema), non-experts can now have both a more clear picture of the domain and access to data integration features.
- Exploiting reasoning capabilities of QuOnto, implicit knowledge automatically comes into play to produce complete answers to user queries.

Ongoing and future work

- Extending the C&DM ontology.
- Adding other C&DM data sources.
- Testing new QuOnto features: answering complex (i.e., EQL) queries, constraints, data update.

Thank You!

People involved in this work:

- Alfonso Amoroso¹
- Giuseppe De Giacomo²
- Gennaro Esposito¹
- Domenico Lembo²
- Paolo Urbano²
- Raffaele Vertucci²
- 1) SELEX Sistemi Integrati
- 2) Sapienza Univ. of Rome

Ontology Design

We proceeded both Bottom-up and Top-down:

- Bottom-up: we constructed an ontology for each data source and then fused such ontologies towards the design of the global one.
- Top-down: we iteratively refined the ontology according to specific user requirements.
 In particular, we considered the most relevant queries the user want to ask to the system, e.g.,
 - ✓ Find out obsolete components that are installed and possible components substitutions.
 - ✓ For a given component find out the physical apparatus in which it is installed.
 - ✓ Find out the obsolescence status as it is indicated in OdB for the components that are obsolete according to SAP R3.
 - ✓ Compare configuration states of each component as they are indicated in each system (e.g., Teamcenter, Edea).

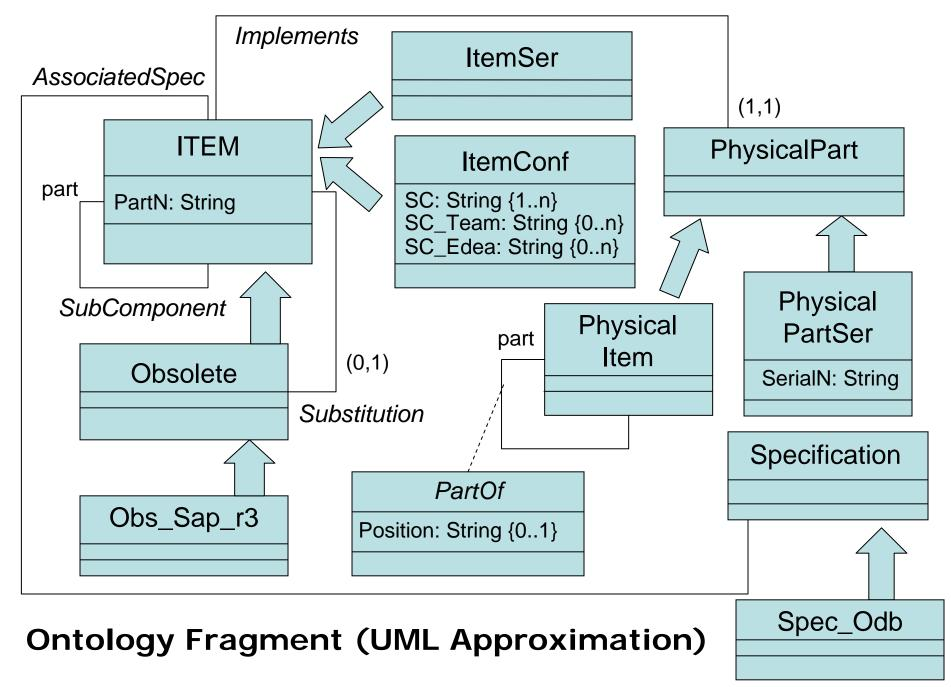
Ontology Design (continued)

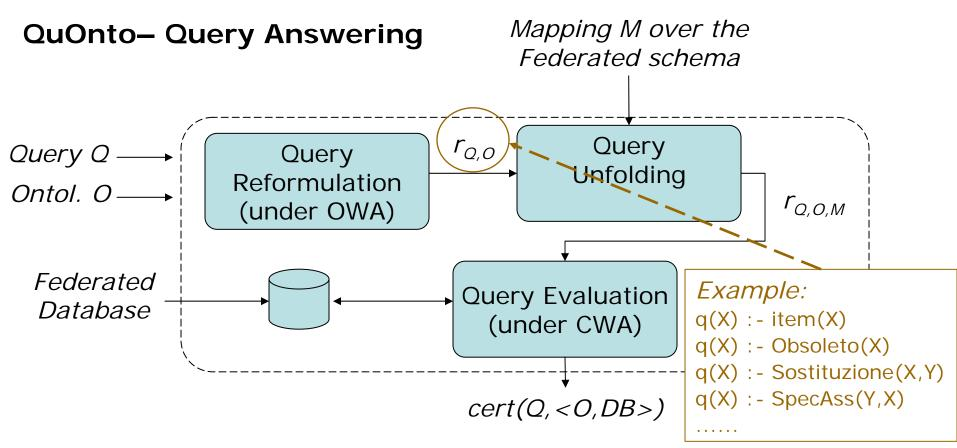
The queries to the ontology often need to refer to the C&DM tools:

Return the obsolescence status as it is indicated in OdB for the components that are obsolete according to SAP R3.

- Therefore, we introduced in the ontology some elements that explicitly refer to C&DM tools, e.g.,
 - Obs_sap_r3: items that are obsolete according to SAP R3,
 - Spec_Odb: state of obsolescence as specified in OdB,
 - SC_team, SC_Edea: attributes of the concept item that indicate the configuration state in TEAMCENTER and Edea.

Obs_sap_r3 is a specialization of Obsolete. SC_team and SC_Edea are specializations of SC, and are attributes that represent the (general) configuration state.



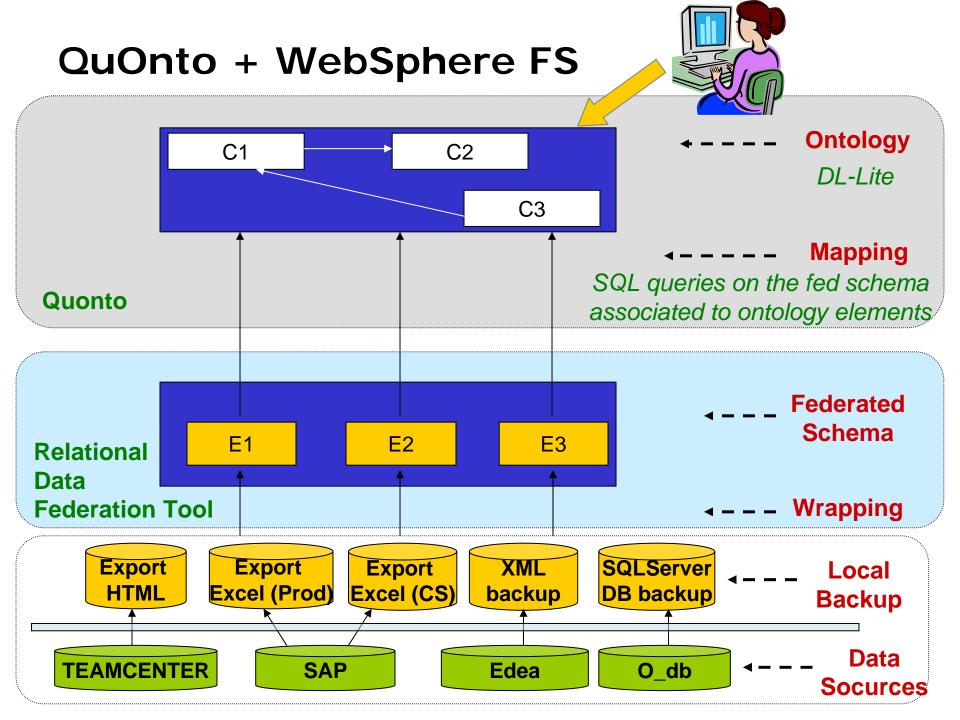


Query Answering is done in three phases

- Query Reformulation: produces the query r_{Q,Q} that compiles the ontology O in the input query Q.
- **2.** Query Unfolding: produces the query $r_{Q,O,M}$ over the federated schema.
- **3**. Query evaluation: evaluates $r_{Q,Q,M}$ over the federated database.

QuOnto & WebSphere FS

- QuOnto is developed in Java.
- It can access through JDBC any Relational Data Federation tool.
- In this case study we used the IBM WebSphere Federation Server (FS).
- WebSphere FS allows for semi-automatic design of wrappers to represent in relational format heterogeneous data, such as Excel, XML, HTML, textual data.
- Data Sources are thus seen by QuOnto as if they were a single relational database managed by WebSphere FS.



Example: wrapping Edea

<?xml version="1.0" encoding="iso-8859-1" ?>

_ <list_of_item>

```
<?xw-moved 0x1a 20070612221232 c:\3DInformatica\Extraway\xw\db\xssc\xssc\items\ci.xm1?>
 <?xw-moved 0x1b 20070612221234 c:\3DInformatica\Extraway\xw\db\xssc\xssc\items\ci.xml?>
 <?xw-moved 0x7e 20070612221724 c:\3DInformatica\Extraway\xw\db\xssc\xssc\items\ci.xm1?>
- <item id="0000018" pn="ATC-ISTRANA" sc="" item type="CI" desc="SISTEMA ATC AMI
      ISTRANA" configured="NO" sm_ov="" pn2="" resp="" mfr="" dl="" sl="" activity=""
      category="" natostockno="" d_archive="" d_insert="20070612" d_lastupdate=""
      rev_state="" encoder_code="com.selex-si.ita.romal.prj">
      <note/>
  <child type="CI" desc as child="" desc="SOTTOSISTEMA OPERATIVO (ISTRANA)"
      rd="1" rd desc="" id item="0000019" id="0000191" date="20070612" tipord="1" ior=""
      qty="1" statuscon=" FCTYPEBLK FCLEV0" />
  <child type="CI" desc as child="" desc="PSR/SSR (ISTRANA)" rd="2" rd desc=""
      id_item="0000082" id="0000192" date="20070612" tipord="1" ior="" qty="1"
      statuscon=" FCTYPEBLK FCLEV0" />
 <?xw-meta Dbms="ExtraWay" DbmsVer="18.0.0.159" OrgNam="%NOMESTRUTTURA%"
OrgVer="0" Classif="1.0" ManGest="1.0" ManTec="0.0.4" DocType="" InsUser="1ettore"
InsTime="20070612220755" ModUser="lettore" ModTime="20070612221232"?>
 <?xw-crc key32=64305085-91555545?>
 </item>
```

Result of the wrapping

ID	PN	SC	ITEM_TYPE	DESC	CONFIGURED	SRN_OV	PN2	RESP
0000018	ATC-ISTRANA	883	CI	SISTEMA ATC AMI ISTRANA	NO	8	10 - 18 	24.
0000019	EB010000809	00	CI	SOTTOSISTEMA OPERATIV	YES			
0000082	EB020000504	00	CI	PSR/SSR (ISTRANA)	YES		1	

Query 2

Return the obsolescence status (date, state, classification, action) as it is indicated in OdB for the components that are obsolete according to SAP R3

q(pn,dt,st,cl,act) :- Obs_sap_r3(X), Part_N(X,pn), specAssociata(X,Y), Data(Y,dt), Stato(Y,st), Classif(Y,cl), azione(Y,act)